# Spot

### Multifunctional seating furniture

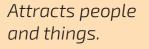
Design: Pent Talvet, Iseasi



#### Just the place to be

Spot is a centre of attraction, one that dominates both the Welcome and Social zones. The four modules can be used to create varied solutions for one or more seated individuals. Whether Spot offers privacy to the person who is waiting or facilitates communication is purely a question of placement.

Always practical, Spot is a combination of an inviting seating area and a useful supporting surface. The shelves surrounding the seat form ideal supports on which to place a computer or simply to lean against. The shelves feature recessed sockets, enabling Spot to serve as a workspace, if desired. In addition to books and houseplants, the shelves confidently support various furnishing elements that enliven the office space. Spot also makes it easy to divide rooms into zones.







Social Zone

## Suitable for the Welcome and Social zones because it:

- is a comfortable place to wait;
- · can serve several functions;
- helps to create an inviting atmosphere.

## Product information

#### Frame

Plywood

#### Upholstery

Seats and backrest have durable and fireproof HR foam and batting; seat cushions and backrest pillows are fixed

#### **Standard Fabric Collection**

Structured fabrics recommended

#### Shelving

Pine plywood with pine veneer back board, clear matte varnish; top board Forbo desktop linoleum Nero

Table

Forbo desktop linoleum Nero



#### Legs

Powder-coated metal, sand structure, matte black RAL 9005; anti-slip soles (optional)

#### Modularity

Modules can be connected together

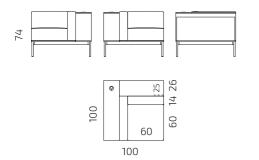
#### Additional information

The cover fabric is not removable

#### Plug in options (optional)

Electric outlet: Powerdot Mini 50 1x type F-type socket; Powerdot Mini 52 2x USB-C; Powerdot Mini 51 2x USB-A

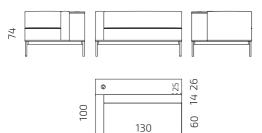
## Dimensions



Module A left handed configuration **S126-1CLA** 

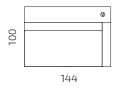


Module A right handed configuration **S126-1CRA** 

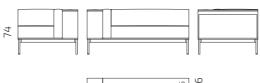


Module C left handed configuration S126-2CLC

144

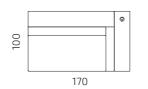


Module C right handed configuration **S126-2CRC** 





Module B left handed configuration S126-2CLB



Module B right handed configuration **S126-2CRB** 





Module L - Table S126-T1







Module A

Module B



Module L

## Combinations















